

Concealed Mounting Kits

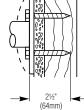
Order one mounting kit per grab bar flange

Stud walls with wood supports

899-010

MATERIAL INCLUDED 2 - 1/4 x 21/2" PLATED STEEL HEX HEAD LAG BOLTS





Partition walls 899-011

MATERIAL INCLUDED A) 2 - 1/4-20 x 11/2" PLATED STEEL HEX HEAD MACHINE SCREWS

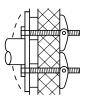


C) 1 BACKING PLATE



MATERIAL INCLUDED A) 2 - 1/4-20 x 3" PLATED STEEL HEX HEAD MACHINE **SCREWS**

B) 2 TOGGLE NUTS

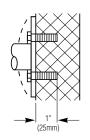


Masonry walls **899-013**

MATERIAL INCLUDED A) 2 – 1/4-20 x 1" PLATED STEEL HEX HEAD MACHINE SCREWS

B) 2 - 1/4-20 LEAD ANCHORS





Metal Stud Wall Mounting Kits

C

R D

899-014

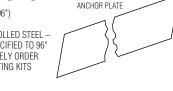
(CONCEALED OR EXPOSED) MATERIAL REQUIRED

- A) IN-WALL ANCHOR PLATE 899-015 (NOT INCLUDED). SPECIFY AND ORDER SEPARATELY - SEE ANCHOR PLATES IN NEXT COLUMN.
- #10 sheet metal screws (furnished by others)
- METAL STUD
- D) 2 1/4-20 x 11/4" FLAT HEAD machine SCREWS.*
- WALL DIMENSIONS (TO BE FURNISHED
- INCLUDED WITH MOUNTING KIT 899-014

In-Wall Anchor Plates

¬ 899-015 x LENGTH (TO 96")

MATERIAL 4" x 1/4" COLD ROLLED STEEL -LENGTH AS SPECIFIED TO 96" NOTE: SEPARATELY ORDER 899-014 MOUNTING KITS AS REQUIRED.

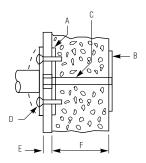


LINIVERSAL

INSTALLATION:

FASTEN TO STUDS BEFORE WALL APPLIED. RECESS AS REQUIRED FOR FLUSH FINISH WALL APPLICATION. TO ATTACH GRAB BAR, DRILL #2 (.221 DIAMETER) HOLES THRU WALLBOARD AND ANCHOR PLATE. ATTACH WITH 14-20 x 114" PLATED PHILLIPS OVAL HEAD ROLLOCK TAPPING SCREWS.

Block Wall Mounting Kits



□ 899-016

(CONCEALED OR EXPOSED)

FRONT ANCHOR PLATE

(Material A)



MATERIAL REQUIRED

- A) FRONT ANCHOR PLATE 3" x 3" x 1/8" COLD ROLLED STEEL - CENTER SLOT PUNCHED AND 2 FASTENER HOLES PRE-PUNCHED.*
- B) 2 1/4-20 x 11/4" PLATED PHILLIPS FLAT HEAD SELF TAPPING SCREWS.*
- 1 3/8-16 STEEL ZINC-PLATED TIE ROD WITH NUT.*
- BACK ANCHOR PLATE 3" x 3" x 3 /16" COLD ROLLED STEEL - TAPPED FOR AND INCLUDING %-16 STUD
- E) FINISHED WALL THICKNESS (TO BE FURNISHED IF
- MASONRY WALL (THICKNESS TO BE FURNISHED).
- INCLUDED WITH MOUNTING KIT 899-016.

Bradex®

Washroom Accessories Document No. 8880

Page 1 of 2

This information is subject to change without notice.

Always consult local and national codes for proper installation guidelines. Conformity and compliance to local and national codes is the responsibility of the installer.

Orders composed of products indicated as **Bradex**® will be available to ship in three days after receipt of order at the factory. There is no pricing penalty for this service from Bradley.

© 2010 Bradley Corporation

Distributed by www.AmeraProducts.com Phone: (800) 608-6568 Fax: (409) 840-5545 info@ameraproducts.com

7-16-2010

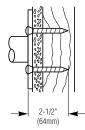


Exposed Mounting Kits

Stud walls with wood supports

899-020

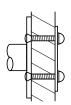
MATERIAL INCLUDED 2 – #14 x 2½" STAINLESS STEEL PHILLIPS OVAL HEAD SHEET METAL SCREWS



Partition walls □ 899-021

MATERIAL INCLUDED
A) 2 – ¼-20 x 1¾"
STAINLESS STEEL
PHILLIPS OVAL HEAD
MACHINE SCREWS

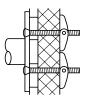
B) 2 CAP NUTS C) 1 BACKING PLATE



Panel walls

899-022

MATERIAL INCLUDED
A) 2 – ¼-20 x 3"
STAINLESS STEEL
PHILLIPS OVAL HEAD
MACHINE SCREWS
B) 2 TOGGLE NUTS



Masonry walls

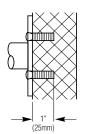
899-023

MATERIAL INCLUDED

A) 2 – ¼-20 x 1"
STAINLESS STEEL
PHILLIPS OVAL HEAD
MACHINE SCREWS

B) 2 – ¼-20 LEAD

B) 2 – ¼-20 LEAD ANCHORS

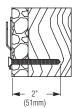


Stud walls

899-026

(CONCEALED OR EXPOSED)
MATERIAL INCLUDED
4 - #10 x 2"
ZINC PLATED
FLAT HEAD
WOOD SCREW
NOTE: FOR MIRROR MOUNTING
ONLY.

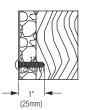
(1) PER H-HANGER



Stud walls **□ 899-027**

(CONCEALED OR EXPOSED)

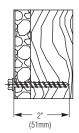
MATERIAL INCLUDED 4 – #10 x 1" ZINC PLATED PAN HEAD WOOD SCREW



Stud walls

899-028

(EXPOSED MOUNTING)
7 – SLOTTED HEX WASHER HEAD
1/4" x 2" LONG
18-8 STAINLESS STEEL
SHEET METAL



Stud walls

899-029

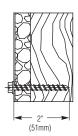
(EXPOSED MOUNTING)

10 — SLOTTED HEX WASHER HEAD

12 X 2" LONG

18-8 STAINLESS STEEL

SHEET METAL



Washroom Accessories Document No. 8880

Page 2 of 2

This information is subject to change without notice.

Always consult local and national codes for proper installation guidelines. Conformity and compliance to local and national codes is the responsibility of the installer.

Orders composed of products indicated as **Bradex**® will be available to ship in three days after receipt of order at the factory. There is no pricing penalty for this service from Bradley.

© 2010 Bradley Corporation

Distributed by www.AmeraProducts.com

Phone: (800) 608-6568 Fax: (409) 840-5545 info@ameraproducts.com