

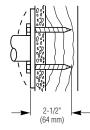
### **Concealed Mounting Kits**

#### Stud walls with wood supports

□ 899-010

MATERIAL INCLUDED 2 - 1/4 x 2-1/2" PLATED STEEL HEX HEAD LAG BOLTS





#### **Partition walls 899-011**

MATERIAL INCLUDED A) 2 - 1/4-20 x 1-1/2" PLATED STEEL HEX HEAD MACHINE SCREWS

- B) 2 CAP NUTS
- C) 1 BACKING PLATE

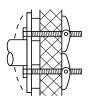


## Panel walls

□ 899-012 MATERIAL INCLUDED

A) 2 - 1/4-20 x 3" PLATED STEEL HEX HEAD MACHINE **SCREWS** 

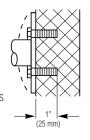
B) 2 TOGGLE NUTS



#### **Masonry walls** □ 899-013

MATERIAL INCLUDED A) 2 – 1/4-20 x 1" PLATED STEEL HEX HEAD MACHINE SCREWS B) 2-1/4-20 LEAD ANCHORS





#### **Metal Stud Wall Mounting Kits**

C

R D

#### **899-014**

(CONCEALED OR EXPOSED) MATERIAL REQUIRED

- A) IN-WALL ANCHOR PLATE 899-015 (NOT INCLUDED). PECIFY AND ORDER SEPARATELY - SEE ANCHOR PLATES IN NEXT COLUMN.
- #10 sheet metal screws
- (furnished by others) METAL STUD
- D) 2 1/4-20 x 1-1/4" FLAT HEAD machine SCREWS.\*
- WALL DIMENSIONS (TO BE FURNISHED IF OVER 3/4")
- INCLUDED WITH MOUNTING KIT 899-014

#### In-Wall Anchor Plates ¬ 899-015 LINIVERSAL

x LENGTH (TO 96") MATERIAL 4" x 1/8" COLD ROLLED STEEL -

LENGTH AS SPECIFIED TO 96" NOTE: SEPARATELY ORDER 899-014 MOUNTING KITS AS REQUIRED.

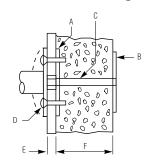
INSTALLATION: FASTEN TO STUDS BEFORE WALL APPLIED. RECESS AS REQUIRED FOR FLUSH FINISH WALL APPLICATION. TO ATTACH GRAB BAR, DRILL #2 (.221 DIAMETER) HOLES THRU WALLBOARD AND ANCHOR PLATE.

ATTACH WITH 1/4-20 x 1-1/4" PLATED PHILLIPS

OVAL HEAD ROLLOCK TAPPING SCREWS.

ANCHOR PLATE

#### **Block Wall Mounting Kits**



#### □ 899-016

(CONCEALED OR EXPOSED)

FRONT ANCHOR PLATE

(Material)A)



#### MATERIAL REQUIRED

- A) FRONT ANCHOR PLATE 3" x 3" x 1/8" COLD ROLLED STEEL - CENTER SLOT PUNCHED AND 2 FASTENER HOLES PRE-PUNCHED.\*
- B)  $2 1/4-20 \times 1-1/4$ " PLATED PHILLIPS FLAT HEAD SELF TAPPING SCREWS.\*
- 1 3/8-16 STEEL ZINC-PLATED TIE ROD WITH NUT.\*
- BACK ANCHOR PLATE 3" x 3" x 3/16" COLD ROLLED STEEL - TAPPED FOR AND INCLUDing 3/8-16 STUD AND NUT.\*
- E) FINISHED WALL THICKNESS (TO BE FURNISHED IF
- F) MASONRY WALL (THICKNESS TO BE FURNISHED).
- INCLUDED WITH MOUNTING KIT 899-016.

#### **Bradex**®

Washroom Accessories Document No. 8880

Page 1 of 2

This information is subject to change without formal notice.

Always consult local and national codes for proper installation guidelines. Conformity and compliance to local and national codes is the responsibility of the installer.

9-30-2008

Orders composed of products indicated as **Bradex**® will be available to ship in three days after receipt of order at the factory. There is no pricing penalty for this service from Bradley.

> Distributed by www.AmeraProducts.com

Phone: (800) 608-6568 Fax: (409) 840-5545 info@ameraproducts.com

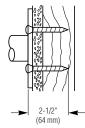


## **Exposed Mounting Kits**

#### Stud walls with wood supports

**899-020** 

MATERIAL INCLUDED 2 – #14 x 2-1/2" STAINLESS STEEL PHILLIPS OVAL HEAD SHEET METAL SCREWS



# Partition walls □ 899-021

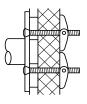
MATERIAL INCLUDED
A) 2 – 1/4-20 x 1-3/8"
STAINLESS STEEL
PHILLIPS OVAL HEAD

- MACHINE SCREWS
  B) 2 CAP NUTS
  C) 1 BACKING PLATE

#### Panel walls

**899-022** 

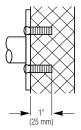
MATERIAL INCLUDED
A) 2 - 1/4-20 x 3°
STAINLESS STEEL
PHILLIPS OVAL HEAD
MACHINE SCREWS
B) 2 TOGGLE NUTS



## Masonry walls

**899-023** 

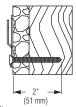
MATERIAL INCLUDED
A) 2 - 1/4-20 x 1"
STAINLESS STEEL
PHILLIPS OVAL HEAD
MACHINE SCREWS
B) 2 - 1/4-20 LEAD
ANCHORS



#### Stud walls

**899-026** 

(CONCEALED OR EXPOSED)
MATERIAL INCLUDED
4 - #10 x 2"
ZINC PLATED
FLAT HEAD
WOOD SCREW
NOTE: FOR MIRROR MOUNTING
ONLY.

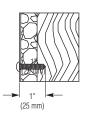


#### Stud walls **■ 899-027**

(1) PER H-HANGER

(CONCEALED OR EXPOSED) MATERIAL INCLUDED

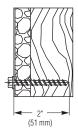
MATERIAL INCLUDED 4 - #10 x 1" ZINC PLATED PAN HEAD WOOD SCREW



#### Stud walls

**899-028** 

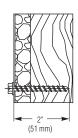
(EXPOSED MOUNTING)
7 – SLOTTED HEX WASHER HEAD
1/4" x 2" LONG
18-8 STAINLESS STEEL
SHEET METAL



# Stud walls

**899-029** 

(EXPOSED MOUNTING)
10 – SLOTTED HEX WASHER HEAD
1/4" x 2" LONG
18-8 STAINLESS STEEL
SHEET METAL



Washroom Accessories Document No. 8880

Page 2 of 2

This information is subject to change without formal notice.

Always consult local and national codes for proper installation guidelines. Conformity and compliance to local and national codes is the responsibility of the installer.

9-30-2008

Orders composed of products indicated as **Bradex**® will be available to ship in three days after receipt of order at the factory. There is no pricing penalty for this service from Bradley.

Distributed by www.AmeraProducts.com

Phone: (800) 608-6568 Fax: (409) 840-5545 info@ameraproducts.com